



Disclaimer

The forward-looking statements contained herein are based on Management's current forecasts and outlook.

For better illustration and decision-making, figures for SURA Asset Management and its subsidiaries are administrative rather than accountant, and therefore may differ from those presented to official entities. Thus, SURA Asset Management assumes no obligation to update or correct the information contained in this presentation.

Content



Overview

Performance

O3 Corporate Strategy

O4 Savings for retirement Business

O5 SURA Investments Business

Investment
Management
Business

7 Transversal enabling Strategy Guidelines

Management
Team and
Corporate
Governance
Standards



OVERVIEW

Who we are



in Latam, with a growing voluntary Savings and Investment business

21.9%

MARKET SHARE

Mandatory Pension

35 YEARS OF EXPERIENCE

in the region, with a unique knowledge in the asset management industry.

8,379 EMPLOYESS

REGIONAL PLATFORM

with a leading presence in 7 countries

+428

SOLUTIONS AND PRODUCTS FOR OUR CLIENTS

RELEVANT CLIENT BASE

in attractive markets

~20.9 million

retail clients

And **468**

Institutional clients

SUra >

ASSETS MANAGED BY OUR BUSSINESS

USD 141 bn

OPERATING REVENUE

USD 742 m
LTM

USD 980 m

OPERATING EARNINGS
USD 263 m
LTM
USD 330 m

7 COUNTRIES

INVESTMENT GRADE:

FITCH BBB MOODYS Baa1

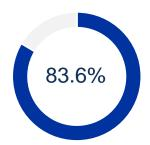
Backed by reputable shareholders



Support from Strong and Sophisticated Shareholders



Latin American holding company with a strategic focus on the diverse financial services sector.



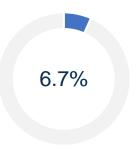


Colombian investment group with significant experience in the financial sector





Second largest pension fund in Canada, CDPQ managed assets of \$308.3 billion invested in Canada and elsewhere.



Información Uso Interno Figures as of jun 2020

Business Units







SAVINGS FOR RETIREMENT

- » Mandatory pension
- » Severance



AUM USD 121.8 bn

SURA INVESTMENTS

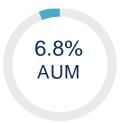
- » Voluntary Pensions
- » Distribution of own Mutual Funds and open architecture
- » Unit linked
- » Insurance distribution
- » Sales and trading



AUM USD 12.2 bn

INVESTMENT MANAGEMENT

- » Management of investment portfolios and services (Mandates and Funds)
- » Creation of investment products and services including distribution to institutional clients



AUM USD 10.1 bn

* USD 4,0 bn from WM business

NEW BUSINESS

» qiip

» SME

Información Uso Interno » ARATI » Digital Hub

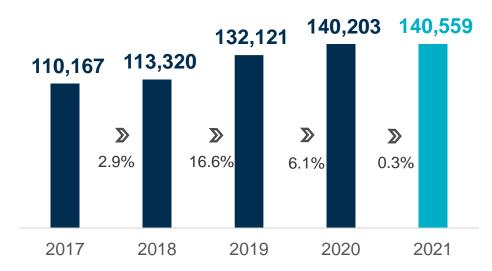


FINANCIAL PERFORMANCE

SURA AM's Financials Evolution



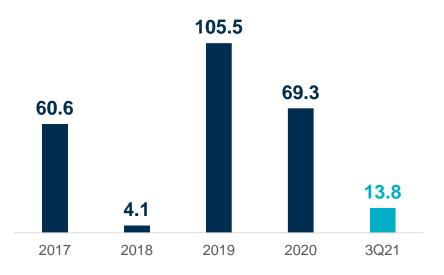
AUM



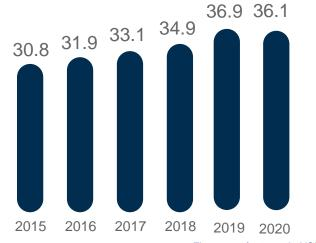
OPERATING EARNINGS



RETURN ON LEGAL RESERVE




WITH A STABLE SALARY BASE

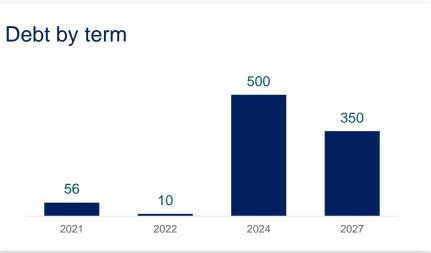


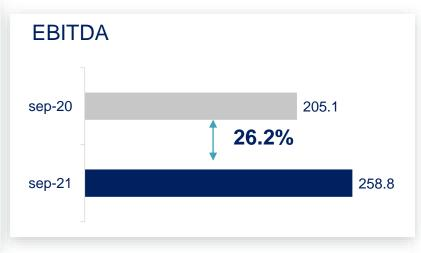
Figures as for 2020 in USD Bin

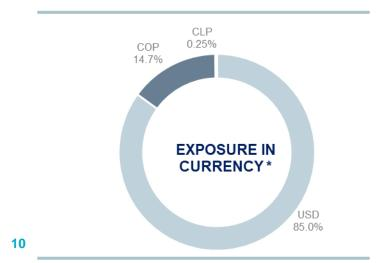
Debt Sura Asset Management

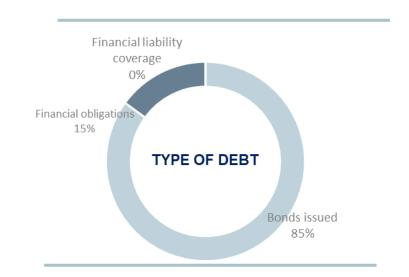


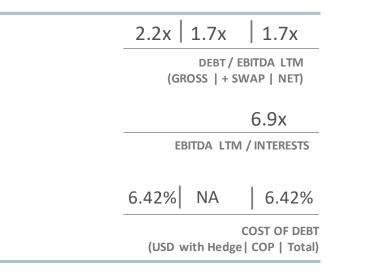












* Información Use Netgenand AFP Protección



CORPORATE STRATEGY

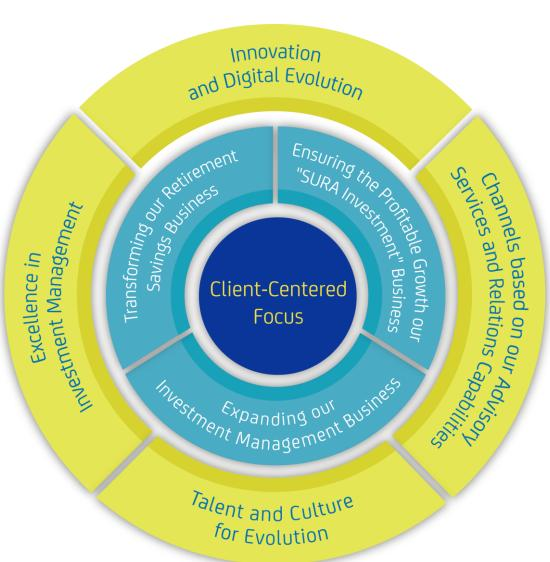
Corporate Strategy



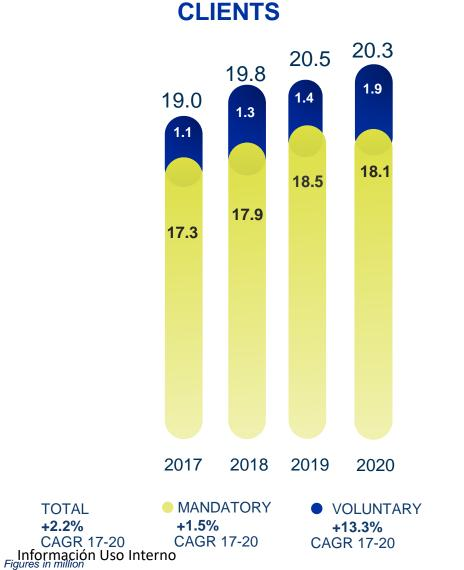


OUR PORPOSE

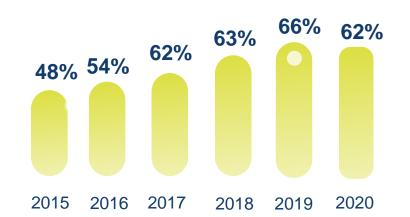
Accompany our clients to achieve their dreams and goals



Clients at the core of our corporate strategy



BRAND AWARENESS





Outstanding brand recognition



Relevant Client base



High client recommendation



SAVINGS FOR RETIREMENT BUSINESS

Savings for Retirement business

Investments Highlights











Natural Source of Revenue Stability Economic and Demographics Growth

Undisputable leadership in the Region

Outstanding funds performance and Efficiency in operative model

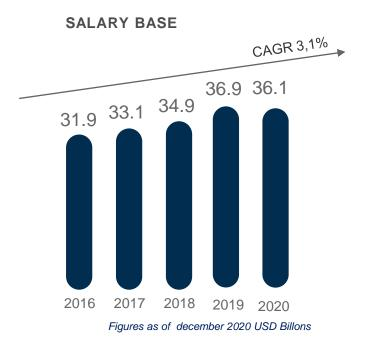
Undisputed leadership in Pension Business

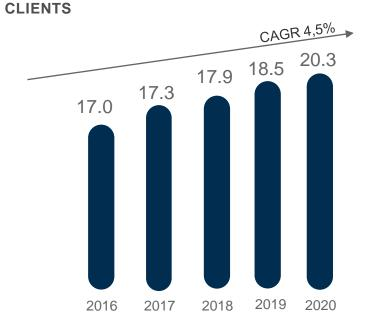


		CHILE	(MÉXICO	COLOMBIA	(e) PERÚ	URUGUAY	EL SALVADOR
sura 🍃	21.9%	19.6%	14.9%	35.9%	36.5%	18.1%	47.8%
	Ranking 1st	Ranking 3 th	Ranking 4 rd	Ranking 2 nd	Ranking 1st	Ranking 2 nd	Ranking 2 nd
Habitat (ILC + Prudential)	9.9%	29.0%			9.3%		
Metlife	7.2%	22.6%					
Principal	8.8%	19.6%	6.1%				
Banorte	8.8%		21.2%				
Grupo AVAL	6.6%			44.5%			
Citibank	8.0%		16.5%				52.2%
Scotiabank	3.8%			13.6%	24.5%		
Grupo BAL	6.6%		15.9%				
Total AUM (USDBN)	595.4	188.6	246.0	88.4	42.7	16.7	12.8
Number of players		6	11	4	4	4	2
\$604 Bn AUM industry by country	100	% 32%	41%	15%	7%	3%	2%

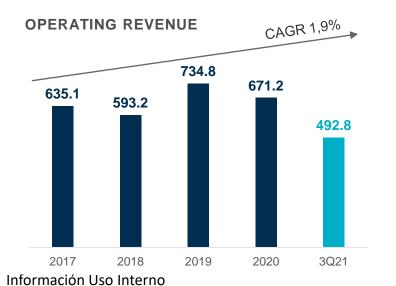
Savings for Retirement business

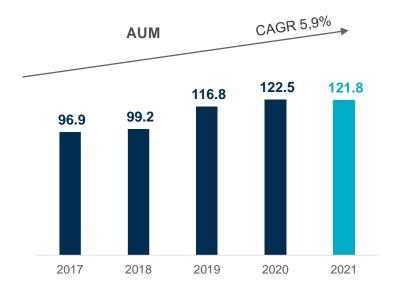


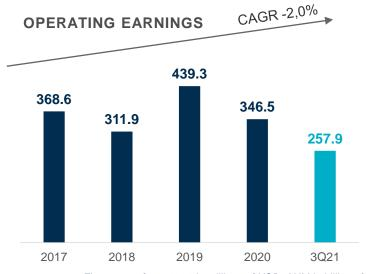




Figures as of december 2020 in millons







Figures as of sep 2021 in millions of USD. AUM in billion of USD



SURA INVESTMENTS BUSINESS

SURA Investments business

Investments Highlights





Underpenetrated Industry with a relevant potential market



Building an advisory ecosystem



Growth Stage, with need of a larger scale and greater investment



Attraction and penetration of clients

Transforming our SURA Investments business



WE ARE TRANSFORMING OUR ADVISORY ECOSYSTEM

BRAND AND CUSTOMER EXPERIENCE

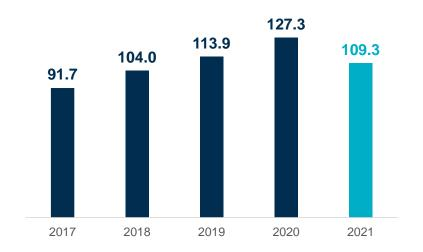


TECHNOLOGICAL ARCHITECTURE

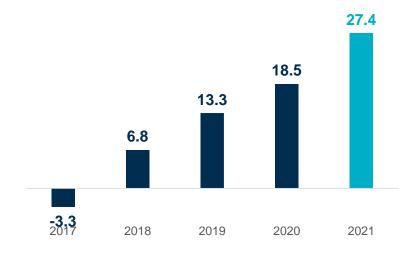
SURA Investments business



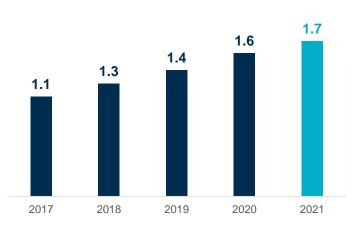




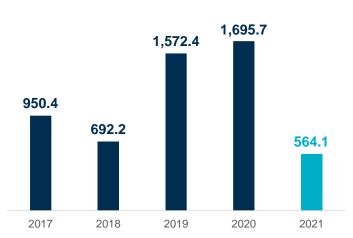
OPERATING EARNINGS



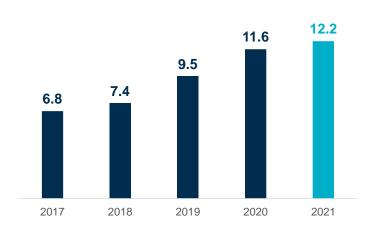




NET FLOW



AUM





INVESTMENT MANAGEMENT BUSINESS





Solutions



Regional Platform



Operational excellence

Why SURA Investment Management?

- Customers are our focusWe understand your needs and build lasting relationships based on trust
- Solid investment philosophyRegional investment processes, complemented by positioning and local knowledge
- Regional capacity with international accessConsolidated and recognized presence in Latin America with an investment vehicle in Europe
- Comprehensive offerRobust value proposition aimed at meeting the specific needs of each client

Grupo SURA supportWe are part of a leading group with great solidity and highly diversified

We manage our clients' investments to help them achieve their financial goals

Consolidated regional capacity with international access



Platform IM

SURA Investment
Management (SURA IM) is the
investment management arm
of SURA Asset Management

Experts in

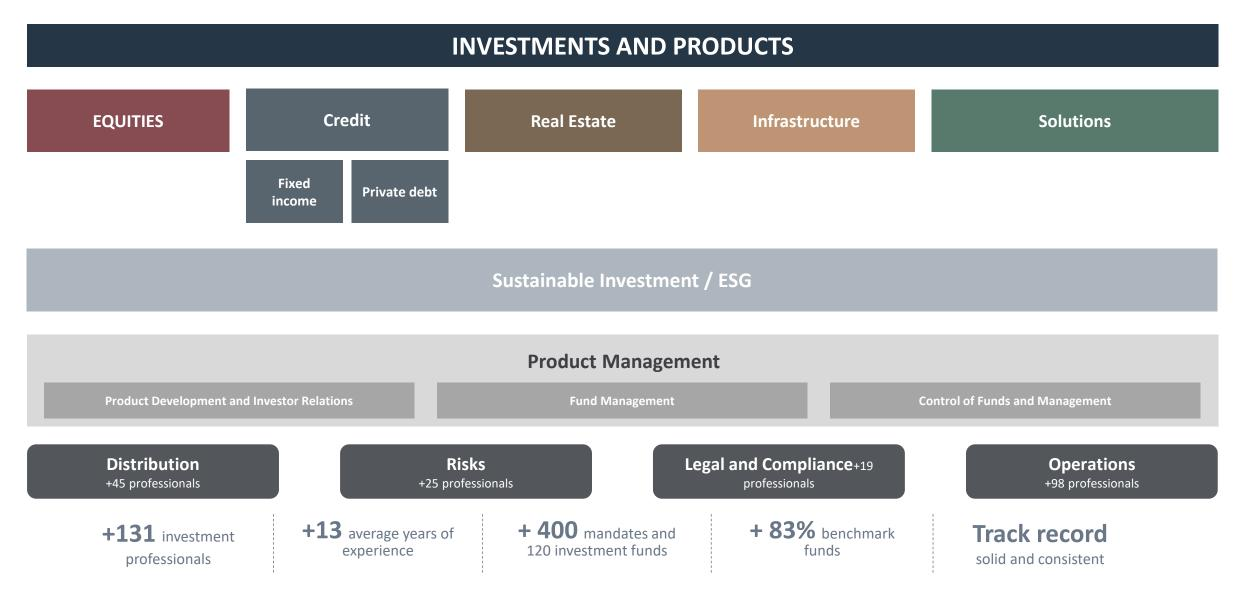






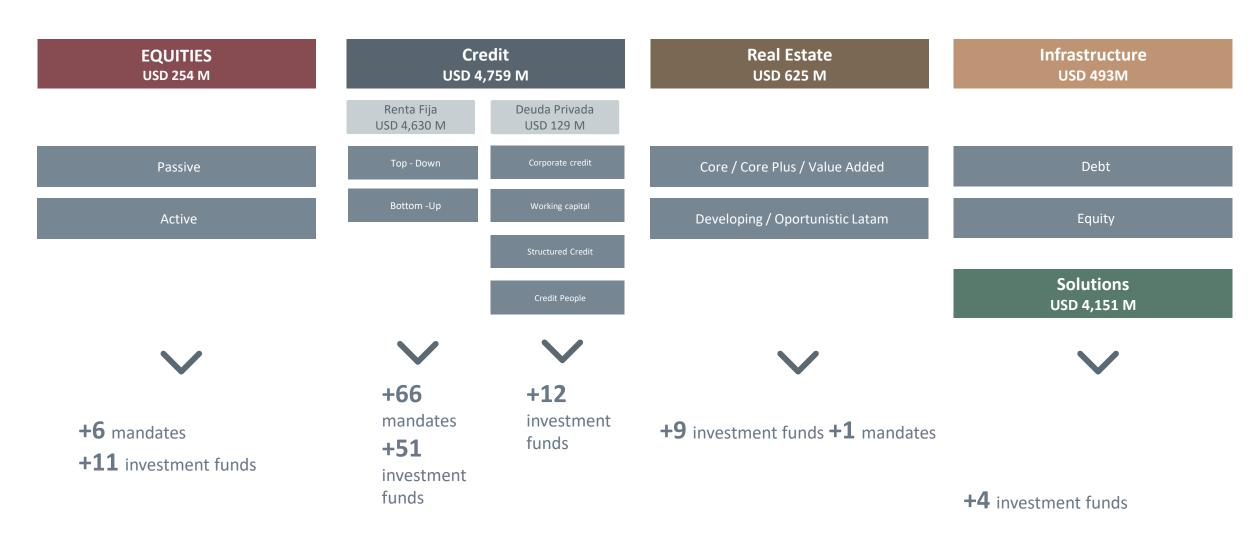
Comprehensive offer with our regional platform





Global vision of strategies







We have equipment

focused on managing and monitoring customer needs

We build relationships

durable based on ethical, social, economic and environmental commitment

We add value

To investments, in order to maintain consistent performance

Aligned in Interests

Investment of own capital in funds to align interest with our interests



SEGMENTOS



Institutional



AFPs / AFOREs / AFAPs

Corporate

Foundations / Trusts

Family Offices



Wealth Management



Wealth Managers

Private Banks

Multi Family Offices

Independent Financial Advisors



Insurers



Local

Regional

Awards and honours





Best Asset Management Company, Mexico.

WORLD FINANCE

Best Investment
Management Company in
Mexico - Fixed Income



Recognition as Investment Management



1st SURA Global Selection

1st SURA Conservative Strategy, Chile

1st SURA Balanced Strategy, Chile

1st SURA Income Deposit Chile

1st SURA Local Rent UF

1st SURA Long Term Corporate Income



1st. Fund Debt less than 90 days SURA Income Deposit Chile

1st. Fund Debt greater than 365 days, IN UF less than 3 years. SURA Local Rent UF

2º. Developed Stock Fund. SURA Global Selection

2°. Fund Debt greater than 365 days, IN UF greater than 3 years SURA Long-Term Corporate Income

3er. Fund Debt greater than 365 days, IN UF greater than 3 years. SURA Income Bonds Chile.



3^{er} Investment Management México 2019



- Investment
 Management Company
 of the Year.
- Most innovative asset management company.
- Leading company in socially responsible investments.



- Best Mutual FundShort Term Rent Dollars
- Best Mutual FundVery Short Term Rent Dollars
- Best Mutual FundShort Term Rent Soles
- Best Mutual FundVery Short Term Rent Soles

Rankia Mexico Awards 2021Better fixed income fund with our Short Term Fund SUR1E.

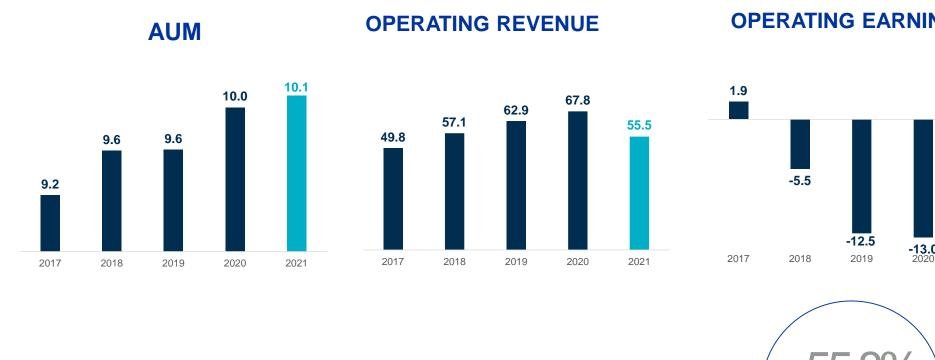


2° place in the Aggressive Balanced Fund category with the Aggressive Multi-asset SURA Mutual Fund.

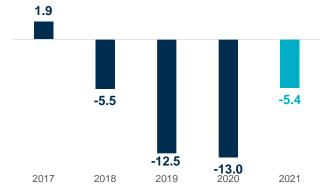
2° place in the category of Stock Fund Developed with the SURA Selección Global Mutual Fund.


The profitability or profit obtained in the past by these funds does not guarantee that it will be repeated in the future. Mutual fund share values are variable. Find out about the essential characteristics of investing in these mutual funds which are contained in their internal regulations. The funds stand out as the best in their category in risk / return performance, calculated and delivered by LVA Indices. Diario Financiero in 2019. Información USO Interno

Investment Management business















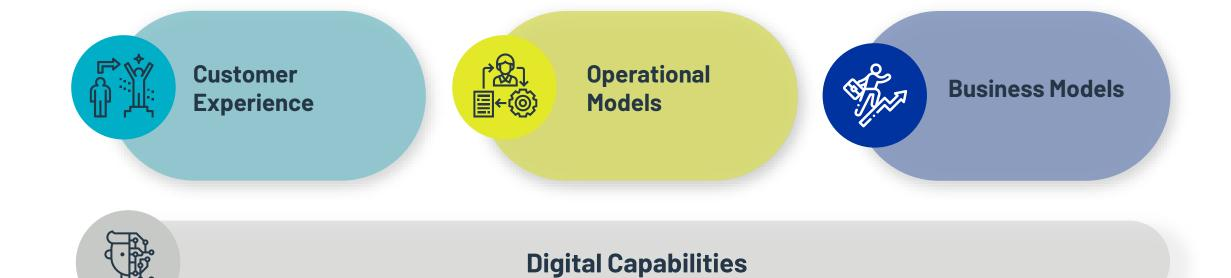
Excelencia operativa



TRANSVERSAL ENABLING STRATEGY GUIDELINES

DIGITAL TRANSFORMATION IN SURA AM





© MIT Center for Digital Business and Capgemini Consulting

DIGITAL TRANSFORMATION RESULTS



IMPROVEMENT IN OUR CLIENTS KNOWLADGE

IMPROVEMENT IN CUSTOMER EXPERIENCE THROUGH PROCESSES DIGITALIZATION

EFFICIENCY IN THE EXECUTION OF PROCESSES WITH ROBOTICS

DIGITAL ADVICE AND SERVICE TRANSACTIONS

+150

Models and analytics studies

52 People in analytics team

153 Citizen scientists

Multidisciplinary cells transforming Journeys



+90 Cells

620 People

558 Robots
vs. 338 in 2019

2.4_{MM} Savings

294k Incomes

94% of digital and telephone service transactions in 2020 vs.**76**% in 2019

SECURITY AND CYBERSECURITY

Excellence Center

Regional technology spending



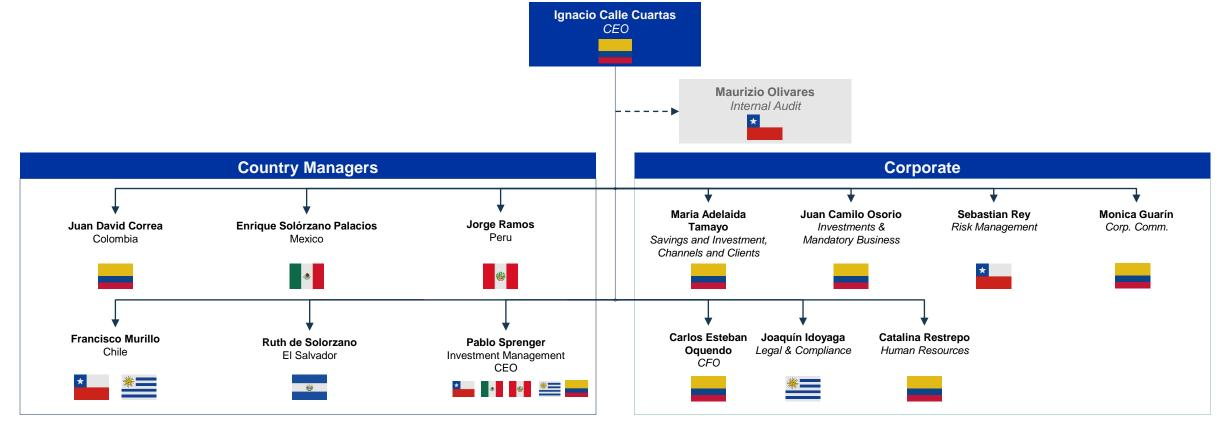
MANAGEMENT TEAM AND CORPORATE GOVERNANCE STANDARDS

Experienced management team



Diverse, Experienced and Highly Coordinated Management Team

- Senior Management has held their positions for an average of 20 years
- Unique strategy, with management working towards one corporate vision instead of different countries' perspectives
- Local industry expertise



Solutions



