

SURA Asset Management **Corporate Presentation**

Q1-2021

Disclaimer



The forward-looking statements contained herein are based on Management's current forecasts and outlook.

For better illustration and decision-making, figures for SURA Asset Management and its subsidiaries are administrative rather than accountant, and therefore may differ from those presented to official entities. Thus, SURA Asset Management assumes no obligation to update or correct the information contained in this presentation.

Content







OVERVIEW

Who we are

#1 PENSION FUND MANAGER

in Latam, with a growing voluntary Savings and Investment business

21.8% MARKET SHARE Mandatory Pension

35 YEARS OF EXPERIENCE

in the region, with a unique knowledge in the asset management industry.

8,749 EMPLOYESS **REGIONAL PLATFORM** with a leading presence in 7 countries

+428 SOLUTIONS AND PRODUCTS FOR OUR CLIENTS RELEVANT CLIENT BASE in attractive markets

~20.7 million retail clients And 398 Institutional clients



sura 🍃

ASSETS MANAGED BY OUR BUSSINESS

USD 150 bn

OPERATING REVENUE USD 244 m LTM USD 940 m

OPERATING EARNINGS USD 89 m LTM USD 308 m

COUNTRIES

INVESTMENT GRADE:

FITCH BBB MOODYS Baa1

> Figures as of mar 2021. Products and institutional clients as of December 2020

Backed by reputable shareholders



Support from Strong and Sophisticated Shareholders



Latin American holding company with a strategic focus on the diverse financial services sector.





Colombian investment group with significant experience in the financial sector





Second largest pension fund in Canada, CDPQ managed assets of \$308.3 billion invested in Canada and elsewhere.

6.7%

Business Units



(PER	Sons INSTIT	OO J TUTIONS
SAVINGS FOR RETIREMENT	SURA INVESTMENTS	INVESTMENT MANAGEMENT
» Mandatory pension» Severance	 » Voluntary Pensions » Distribution of own Mutual Funds and open architecture » Unit linked » Insurance distribution » Sales and trading 	 Management of investment portfolios and services (Mandates and Funds) Creation of investment products and services including distribution to institutional clients
86% AUM	8.5% AUM	6.5% AUM
AUM USD 130.5 bn	AUM USD 13.2 bn	AUM USD 10.8 bn * USD 4,0 bn from WM business
	NEW BUSINESS » qiip » SME	

» Digital Hub

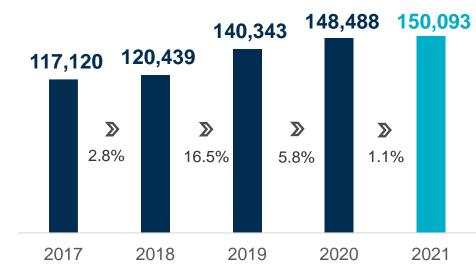
» ARATI



FINANCIAL PERFORMANCE

SURA AM's Financials Evolution



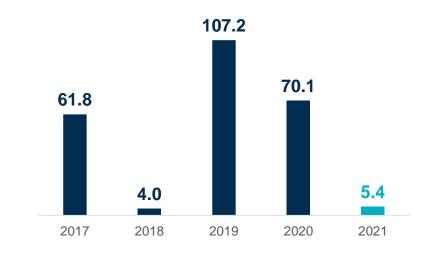


OPERATING EARNINGS

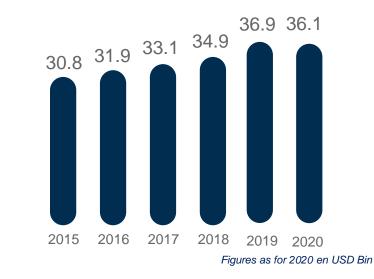
AUM



RETURN ON LEGAL RESERVE



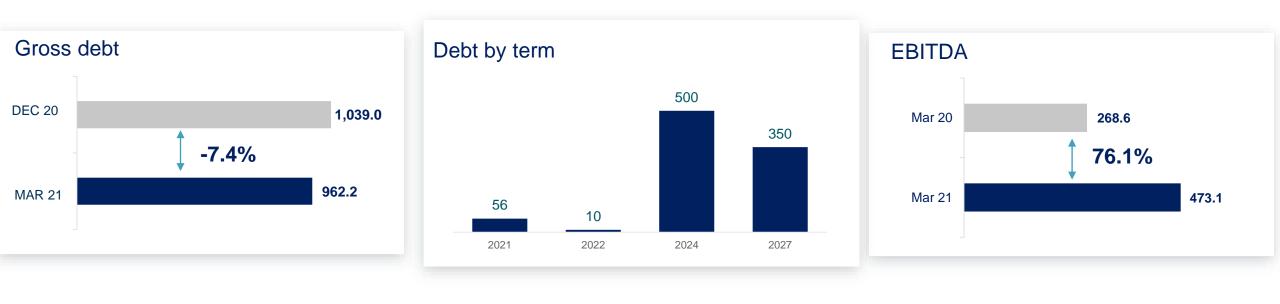
WITH A STABLE SALARY BASE

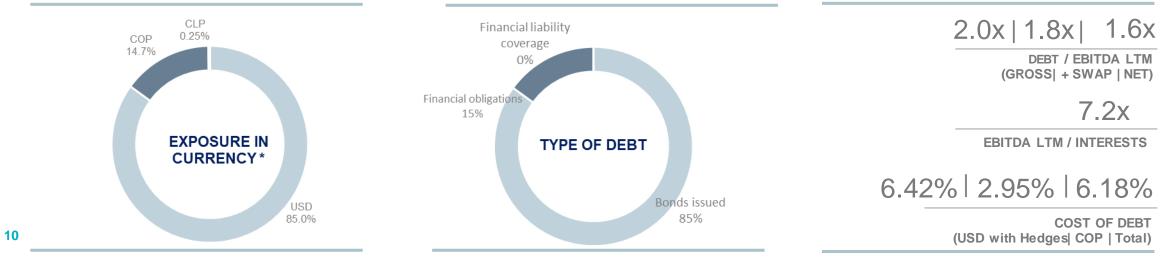


Note: Figures in USD million

Debt Sura Asset Management







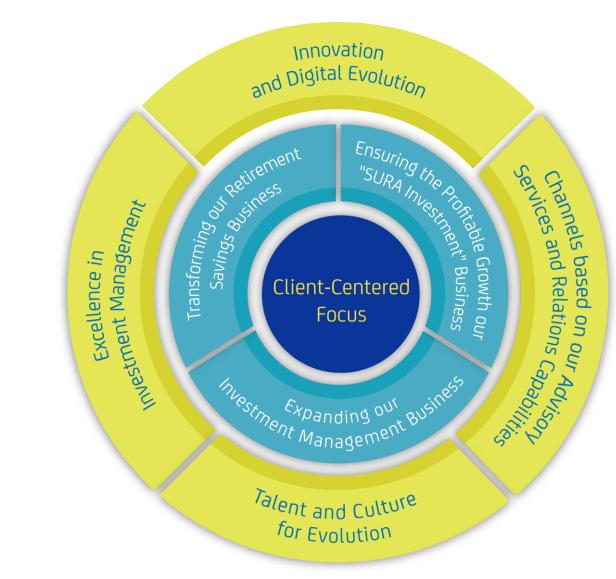
* EBITDA Excludes ENCAJE and AFP Protección



CORPORATE STRATEGY

Corporate Strategy

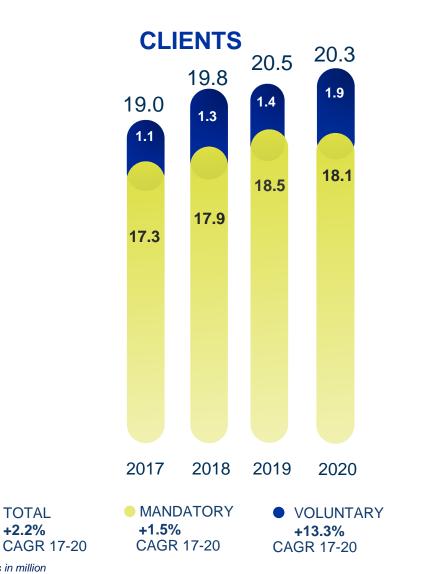




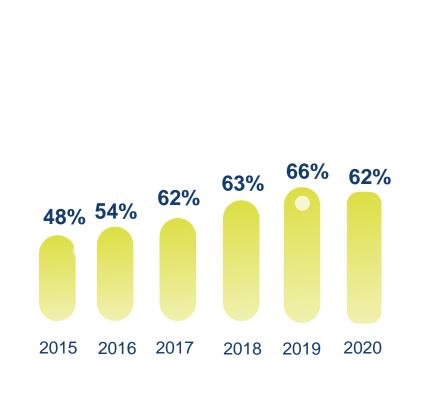
OUR PORPOSE

Accompany our clients to achieve their dreams and goals

Clients at the core of our corporate strategy



BRAND AWARENESS





Outstanding brand recognition



Relevant Client base



High client recommendation

Figures in million

TOTAL

+2.2%

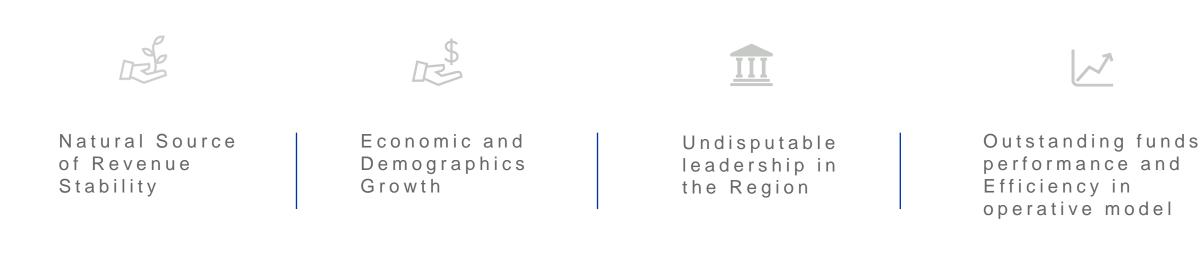


SAVINGS FOR RETIREMENT BUSINESS

Savings for Retirement business

Investments Highlights





Undisputed leadership in Pension Business



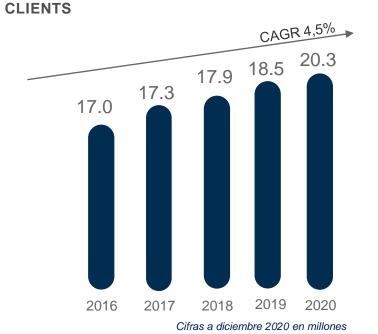
		🕒 CHILE	MÉXICO		🛑 🛛 PERÚ		EL SALVADOR
sura 🍃 🚽	21.9%	19.6%	14.7%	35.9%	36.7%	18.1%	47.6%
	Ranking 1 st	Ranking 3 th	Ranking 4 rd	Ranking 2 nd	Ranking 1 st	Ranking 2 nd	Ranking 2 nd
Habitat (ILC + Prudential)	10.5%	28.9%			8.4%		
Metlife	8.1%	23.7%					
Principal	8.9%	19.0%	6.2%				
Banorte	8.3%		21.4%				
Grupo AVAL	6.5%			44.2%			
Citibank	7.7%		17.1%				52.3%
Scotiabank	3.9%			13.7%	24.7%		
Grupo BAL	6.1%		15.7%				
Total AUM (USDBN)	603.6	206.3	234.5	89.0	45.2	16.1	12.5
Number of players		6	11	4	4	4	2
\$604 Bn AUM industry by country	100	36%	35%	14%	10%	3%	3%

Figures as of december 2020. This information is sourced from the Superintendency of each country and includes AFP's AUM (Mandatory Pension, Voluntary Pension and Severance) only.

Savings for Retirement business

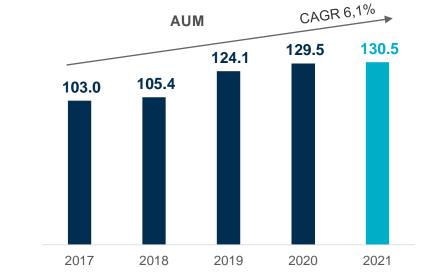








OPERATING REVENUE CAGR 1,3% 644.2 600.6 600.6 156.6 2017 2018 2019 2020 1Q21



Figures as of Mar 2021 in millions of USD. AUM in billion of USD



SURA INVESTMENTS BUSINESS

SURA Investments business

Investments Highlights





Underpenetrated Industry with a relevant potential market



Building an advisory ecosystem Growth Stage, with need of a larger scale and greater investment

Attraction and penetration of clients **Transforming our SURA Investments business**



WE ARE TRANSFORMING OUR ADVISORY ECOSYSTEM

BRAND AND CUSTOMER EXPERIENCE

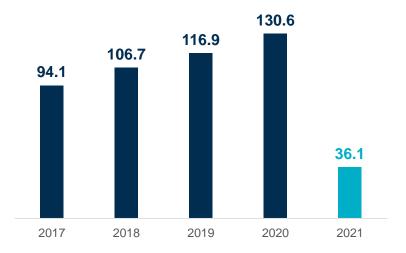


TECHNOLOGICAL ARCHITECTURE

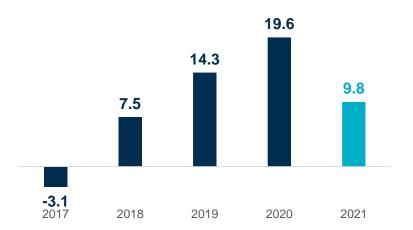
SURA Investments business



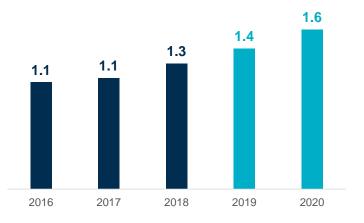
OPERATING REVENUE



OPERATING EARNINGS

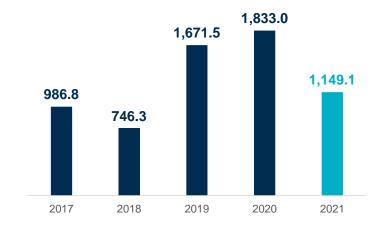


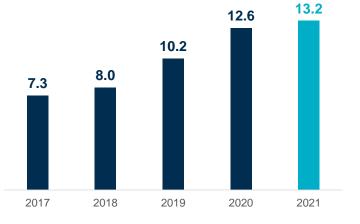
CLIENTS (VOLUNTARY BUSINESS)



NET FLOW







Figures as of Mar 2021 in millions of USD. AUM in billion of USD



INVESTMENT MANAGEMENT BUSINESS







Customers are our focusWe understand your needs and build lasting relationships based on trust

Regional capacity with international

accessConsolidated and recognized

presence in Latin America with an

investment vehicle in Europe



Solid investment philosophyRegional investment processes, complemented by positioning and local knowledge



Comprehensive offerRobust value proposition aimed at meeting the specific needs of each client

Grupo SURA supportWe are part of a leading group with great solidity and highly diversified

We manage our clients' investments to help them achieve their financial goals



Solutions

111



Regional Platform



Operational excellence

Consolidated regional capacity with international access



Platform IM

SURA Investment Management (SURA IM) is the investment management arm of SURA Asset Management

Experts in



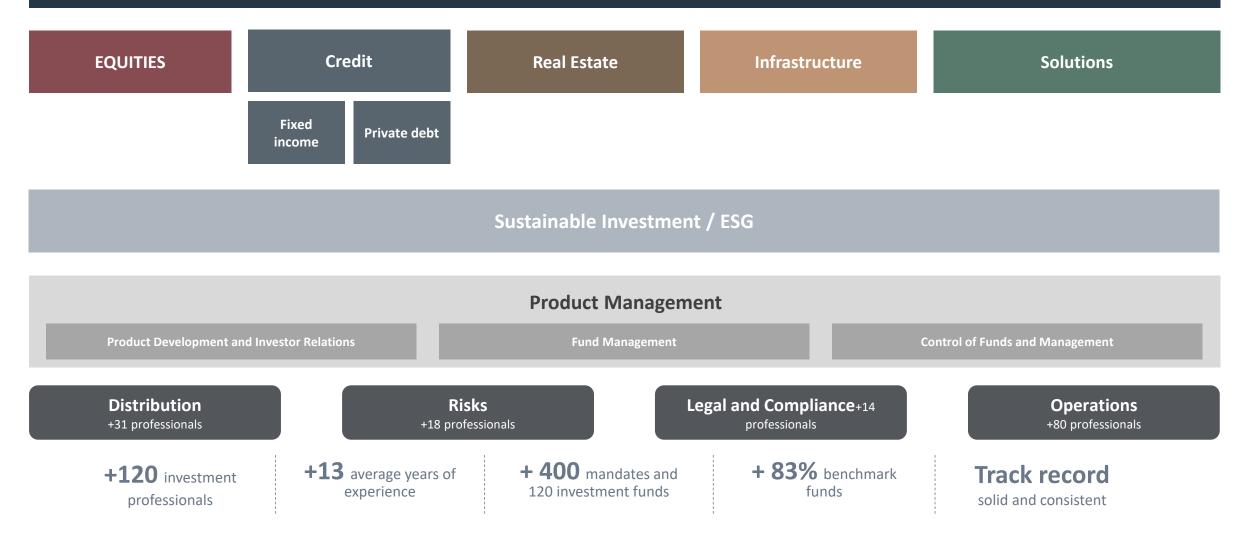




Comprehensive offer with our regional platform



INVESTMENTS AND PRODUCTS

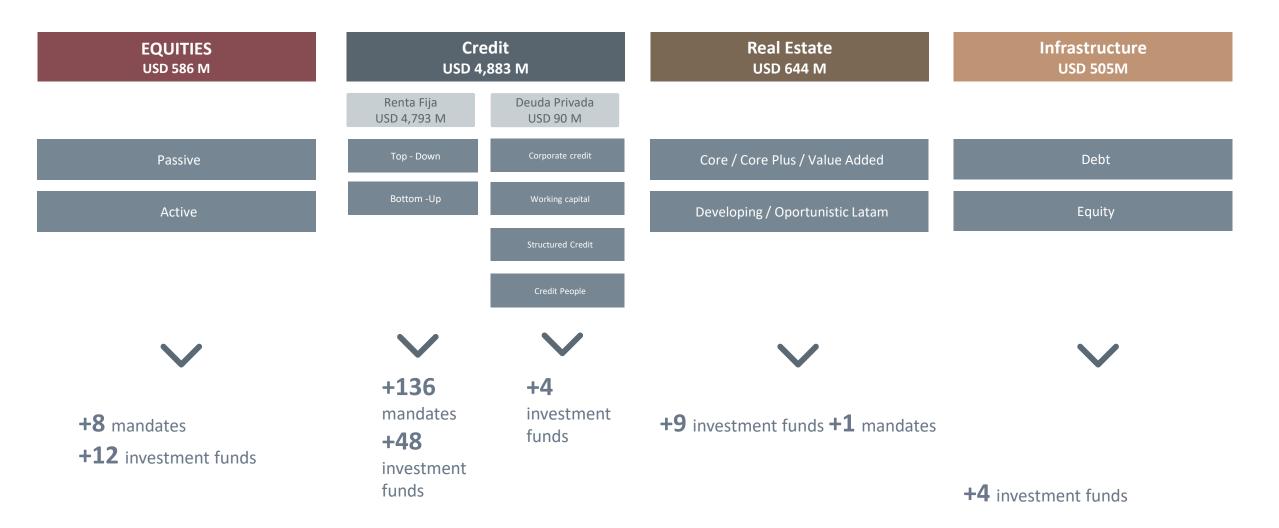


Figures as of feb 2021

INVESTMENT MANAGEMENT

Global vision of strategies

sura



The clients are our focus

We have equipment

focused on managing and monitoring customer needs

We build relationships

durable based on ethical, social, economic and environmental commitment


We add value

To investments, in order to maintain consistent performance

Aligned in Interests

Investment of own capital in funds to align interest with our interests

SEGMENTOS





Awards and honours





Best Asset Management Company, Mexico.

WORLD FINANCE

Best Investment Management Company in Mexico - Fixed Income



Recognition as Investment Management



1st SURA Global Selection

1st SURA Conservative Strategy, Chile

1st SURA Balanced Strategy, Chile

1st SURA Income Deposit Chile

1st SURA Local Rent UF

1st SURA Long Term Corporate Income



1st. Fund Debt less than 90 days SURA Income Deposit Chile

1st. Fund Debt greater than 365 days, IN UF less than 3 years. SURA Local Rent UF

2º. Developed Stock Fund. SURA Global Selection

2º. Fund Debt greater than 365 days, IN UF greater than 3 years SURA Long-Term Corporate Income

3^{er}. Fund Debt greater than 365 days, IN UF greater than 3 years. SURA Income Bonds Chile.



3^{er} Investment Management México 2019



- Investment Management Company of the Year.
- Most innovative asset management company.
- Leading company in socially responsible investments.



- Best Mutual FundShort Term Rent Dollars
- Best Mutual FundVery Short Term Rent Dollars
- Best Mutual FundShort
 Term Rent Soles
- Best Mutual FundVery Short Term Rent Soles

Rankia Mexico Awards 2021Better fixed income fund with our Short Term Fund SUR1E.

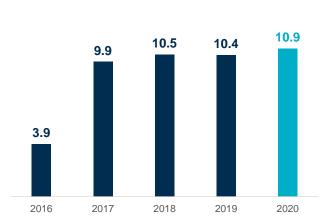


2° place in the Aggressive Balanced Fund category with the Aggressive Multi-asset SURA Mutual Fund.

2° place in the category of Stock Fund Developed with the SURA Selección Global Mutual Fund.

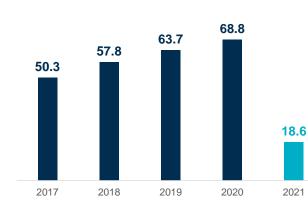
The profitability or profit obtained in the past by these funds does not guarantee that it will be repeated in the future. Mutual fund share values are variable. Find out about the essential characteristics of investing in these mutual funds which are contained in their internal regulations. The funds stand out as the best in their category in risk / return performance, calculated and delivered by LVA Indices, Diario Financiero in 2019.

Investment Management business

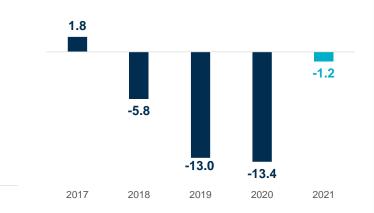


AUM

OPERATING REVENUE



OPERATING EARNINGS







Soluciones integrales



Plataforma regional

Excelencia operativa



TRANSVERSAL ENABLING STRATEGY GUIDELINES

DIGITAL TRANSFORMATION IN SURA AM





© MIT Center for Digital Business and Capgemini Consulting

DIGITAL TRANSFORMATION RESULTS



IMPROVEMENT IN OUR CLIENTS KNOWLADGE	IMPROVEMENT IN CUSTOMER EXPERIENCE THROUGH PROCESSES DIGITALIZATION	EFFICIENCY IN THE EXECUTION OF PROCESSES WITH ROBOTICS	DIGITAL ADVICE AND SERVICE TRANSACTIONS
+150 Models and analytics	Oi!!iO Multidisciplinary cells transforming Journeys	558 xs. 338 in 2019	94% of digital and telephone service transactions in 2020 vs. 76% i n 2019
studies 52 People in analytics team	+90 Cells	USD 2.4 _{MM} Savings	SECURITY AND CYBERSECURITY
153 _{Citizen scientists}	620 People	294 k Incomes	12% Regional technology spending

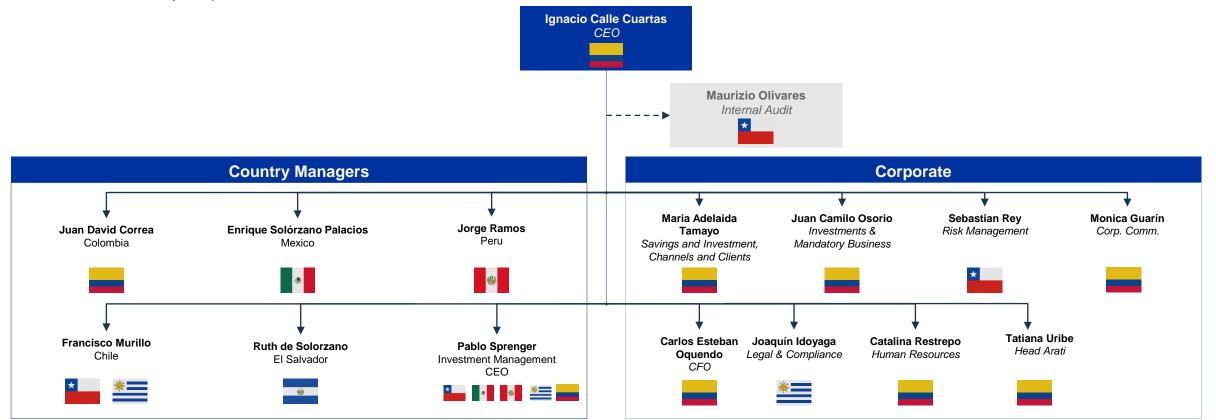


MANAGEMENT TEAM AND CORPORATE GOVERNANCE STANDARDS

Experienced management team

Diverse, Experienced and Highly Coordinated Management Team

- Senior Management has held their positions for an average of 20 years
- » Unique strategy, with management working towards one corporate vision instead of different countries' perspectives
- » Local industry expertise



Solutions



