

SURA ASSET MANAGEMENT

2 QUARTER

June 2019

SURA AM: stable business dynamics and return on "encaje"

drive increase in net income



♦ TOTAL CLIENTS

20.2 Million

▲ 1.9%

◆ NET INCOME

47.2%

USD **133.9** Million Annuities business in Chile isn't consolidated in **Q2-2019 results**

ALPHA AND LEADERSHIP IN RETURNS

Mandatory: Alpha in Ch., Mx. and Uy.

IM: 81% of AUM with Alpha

◆ MANDATORY **BUSINESS**

Resilient growth

▲ 1.8% in commission income

Return on "Encaje"

Yield YTD 8%

◆ SAVINGS AND INVESTMENT

Growth recovery

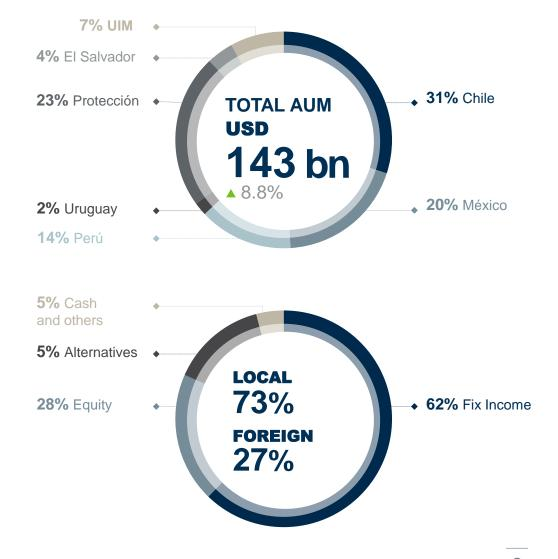
AUM

▲ 18.8%

◆ INVESTMENT

Development of regional platform





% Evolutions in constant Exchange rates

OPERATING RESULTS

reflect return on "encaje" and stable growth in fee income

+4.3%*



OPERATING REVENUES + INSURANCE MARGIN

485.1 Million USD

+93.6 M

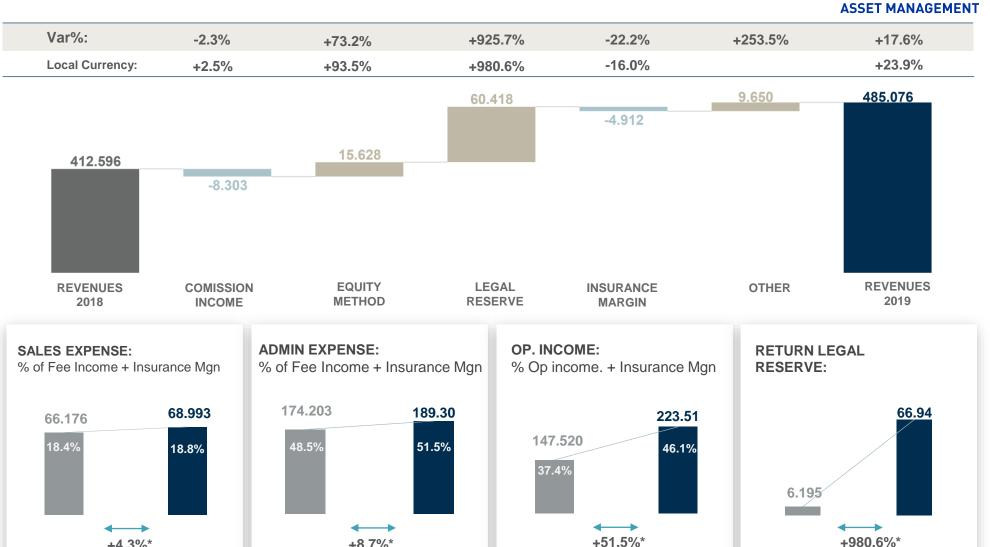
4 23.9%

OPERATING EXPENSES

261.6 Million USD

+17.6 M

▲ 7.2%



+8.7%*

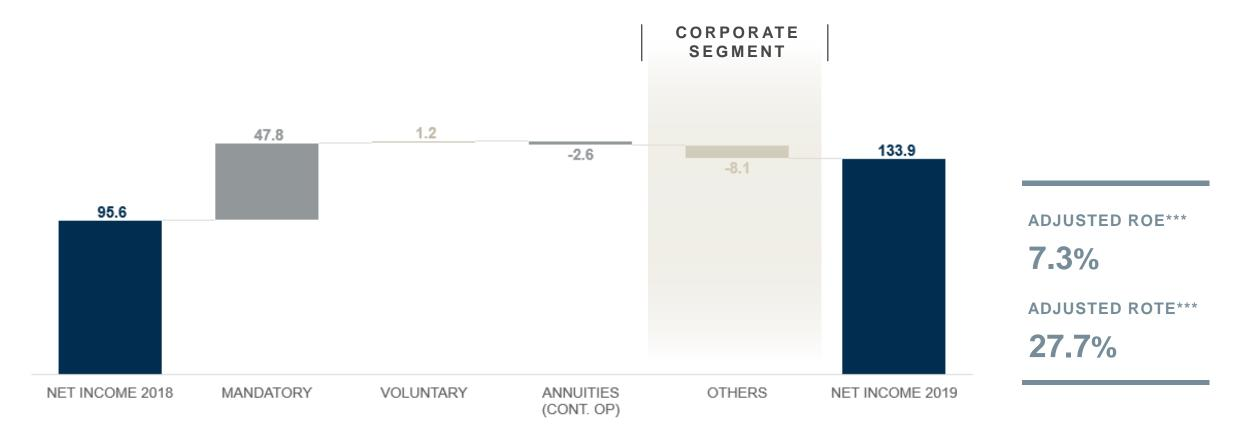
2019

2018

Mandatory pension business explains

SURA AM's NET INCOME GROWTH





^{**}Other includes operating expenses from the corporate segment, income tax, financial expenses, gains (losses) from discontinued operations and other revenues/expenses from the corporate segment
*** ROE and ROTE adjusted for amortization of intangibles associated to M&A and losses from discontinued operations, divided by average equity and tangible equity, respectively

MANDATORY BUSINESS: RETURN ON "ENCAJE" AND COMMERCIAL ACTIVITY

overcome impact from lower fees in some countries



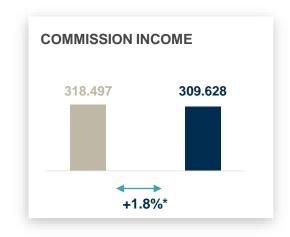
OPERATING REVENUES

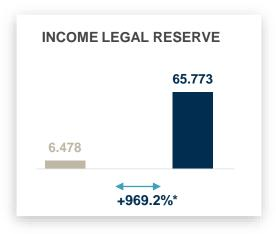
USD 411.8 MM

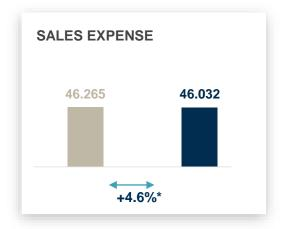
▲ 25.8%

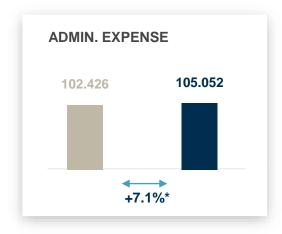


- Alpha and leadership in returns in main funds
- Equity method from Protección
- Peru: bidding process for new affiliates to pension system









Voluntary Savings business

BETTER GROWTH DYNAMICS IN THE QUARTER



OPERATING REVENUES

USD 58.4 bn

14.1%

AUM SAVINGS AND INVESTMENT

USD 9.9 bn

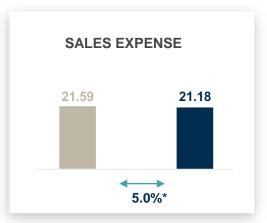
AUM INVESTMENT MANAGEMENT

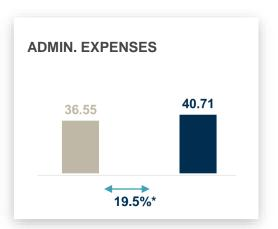
USD 10.4 bn



 IM: 21 funds launched YTD and new insurance mandates vs. lost of annuities portfolio from Chile







POSITIVE ALPHA > 80% of AUM



Figures in millions of USD.

*% Evolutions in constant Exchange rates

2018 2019